Warm-up: Go Play!

Download the Pick-a-Path app from iTunes or Google Play.



Were you engaged? Did you learn something? How could you use this to teach? Will you?

Get Up! Get Movin! Get Started!

• Who are you? Where are you from?







2

New and Preservice Teacher Workshop

David Barnes dbarnes@nctm.org

NCTM Regional Meeting - Las Vegas

3

Welcome!

- Info cards Fill out Front & Back
- NCTM is interested in knowing what new teachers and those in training want.
- Prizes will be drawn using info cards!

Power Hour: A Familiar Concept?!

- It's 5 o'clock somewhere!
- Meet & Greet.
- · Share & Learn.
- Ready, Set, Go!



Share and Learn

- Share: Offer an idea that has worked well for you with a colleague.
- If you feel comfortable share your contact information too!
- Learn: Get an idea from a new friend.

Want Free Money?

- No. seriously.
- Learn more at www.nctm.org/met



Resources

Tips from NCTM's

Empowering the Beginning

Teacher of Mathematics Series

Success from the START: The Essential Guide to Navigating Your First Years of Teaching Secondary Mathematics



8

Like what?!

- What do I do when students don't "get" the lesson?
- How can I help students who struggle with math that they supposedly learned in elementary school?
- How do I arrange for students who are absent to make up the work?
- Do I assign seating or let students choose their seats?
- Should I have students work in groups?
- How much homework should I assign—and how much should I grade?



Like what?!

- What do I do when students don't "get" the lesson?
- How can I help students who struggle with math that they supposedly learned in elementary school?
- How do I arrange for students who are absent to make up the work?
- Do I assign seating or let students choose their seats?
- Should I have students work in groups?
- How much homework should I assign—and how much should I grade?

.

Simple and Oh So Fun



- Write a positive integer on a piece of paper.
- Show it to your neighbor.
- The winner is...

Whoever wrote the smallest integer NOT written by anyone else.

What a constraint!



Keeping Your Sanity

- Do not work alone communicate with colleagues, interact with others online, attend meetings
- Find a mentor
- · Learn to say "No"
- Make a mistake?
 - Apologize if you need to. Move on.
 - Don't beat yourself up.

13

11Q - Q

dbarnes@nctm.org

11Q - Q

- Thank you for attending the session and for all you'll do as a teacher.
- This is the best job on earth!
- Stand up straight!
 Hold your head high!
 Look people in the eye and announce proudly,
 - "I am a teacher!"

Discussion Topics

- Planning
- Instruction
- Assessment
- Classroom Organization
- Classroom Management
- Homework
- Questioning Techniques
- <u>Using Technology</u>
- Online Resources
- Motivating Students
- Problem Solving
- 1 TODIOTTI COIVIII
- Group Work
- Parents and Family
- Keeping Your Sanity

40

Planning

- · Questions to ask:
 - -What do I want? Be Specific!
 - -Do you have a hook?
 - -How do you engage?
 - -Is there another way?

Planning

- Write it Down!
 - -Jot down ideas/notes in your book
 - Recalling a good teaching suggestion from a previous year may be difficult
- · Ask, Listen, Decide!

Instruction

- Door Problems!
 - Quick problem when they hit the door
 - Always have an assignment
- · Know your content
- Know your audience
- · Strategies for learning

19

Instruction

· If a lesson is going badly

-STOP

- Regroup with a new approach, or Do something else
- -Examine what went wrong
- -Make plans for the next day

20

Assessment

- Help students learn to explain their reasoning
- Ask "Why?" and questions such as:
 - What did you do first?
 - How could I show that?
 - Then what did you do? Why?
 - I don't understand how you did that. Can you tell me more?

21

Assessment - Scoring

- · Valuing the Process and the Answer
 - Avoid all-or-nothing grading schemes
 - Insist on detailed explanations
 - Reward reasonable efforts and different approaches
 - Use "+2 out of 4" instead of "-2 out of 4"

22

Classroom Organization

- Help students (and parents) to track their own progress
 - Create assignment sheet for students' notebooks
 - Make class folders where absent students find missed assignments/handouts.

23

Classroom Management

- Have a seating chart Day 1!
- Establish and enforce your classroom rules consistently
- Create engaging mathematics activities
- Create extensions of your activities to challenge your students

Homework

- · How much homework to assign?
 - What do you expect from the assignment?
 - What information will it provide you?
 - How many problems to assign? Will 5 work?
 - How long did it take you?
- Homework quizzes

25

Questioning Techniques

- Use class-centered prompts "Think about how you would ...?"
- No yes/no or single number questions.
- Students justify answers "Explain to us how you found your solution"
- Ask "Why?" a lot!

26

Using Technology

- · Technology is not the answer
- Use technology as a tool to make the learning of mathematics richer and better
- Scaffold an investigation with a handout of specific questions versus "Explore"
- · Resist having students work individually

27

Which Gray Matter?

- Hexagonal Prism?
- · Hard?
- Soft?

28


Which Gray Matter? Quiz

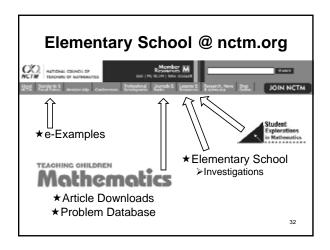
- (14.26 * 2.7 * 4.5 * 0) + 27 = ?
- \bullet 1/3 + 3/8 + 2/10 = ?
- Square Root of 27 = ?

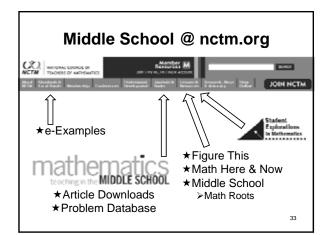
29

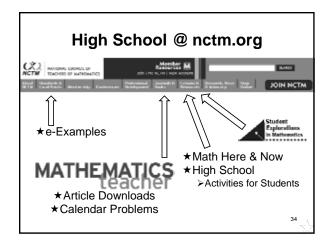
Online Resources

- The NCTM Web site—www.nctm.org
 - Organized by elementary, middle, and high school
- NCTM Member's Only—www.nctm.org/members
 - Access to current and archived journals, On-Math, Student Math Notes, and more
- NCTM Standards—standards.nctm.org
 - Full text of Principles and Standards for School Mathematics, electronic examples for each grade band









Motivating Students

- If you want magic in your students... look for it and find it in them!
 - Include them
 - Ask them what they think
 - Ask them what they see
 - Ask them to share their ideas, opinions, and reactions

35

Problem Solving

- · Don't make Problem Solving the first thing to go
- · Give time to struggle
- · Give specific hints
- Celebrate elegant and unique solutions
- Engage Parents! Parent Teacher Night Weekly problems to work on

Problem Solving

Non-problem solving mode

- 1. 14 + 29
- 2.8 + 35
- 3. 15 + 29

Problem-solving mode

- Find two consecutive numbers whose sum is 43.
- Find two counting numbers whose sum is 43 and whose ones digit differs by 3.
- Find two numbers whose sum is 44 and one of whose addends is 14 more than the other

37

Group Work

- Find the right task Complex enough to need working together
- · Identify and teach roles to students
- Hold all students accountable for the work of the group
- Watch, listen and then interact with groups as they work

38

Parents and Families

- Build Parents as Allies
 - Brag to parents within the first 4 weeks.
 - Ask them to work with you
 - Keep in touch

39

Parents and Families

- Parents can learn!
 Don't just tell parents, show them!
 - Help students to engage their parents
 - Family math night where parents and students work on math together
 - Give parents ways to help their children

40

Keeping Your Sanity

- Do not work alone communicate with colleagues, interact with others online, attend meetings
- · Find a mentor
- · Learn to say "No"
- Make a mistake?
 - Apologize if you need to. Move on.
 - Don't beat yourself up.

41

Keeping Your Sanity

Laugh & Enjoy